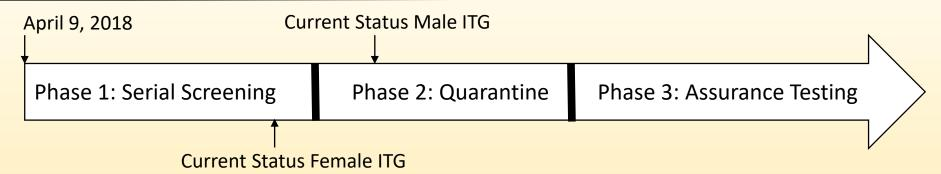
STATUS OF BISON IN QUARANTINE IN YELLOWSTONE NATIONAL PARK



Current Status

- 58 Males undergoing Phase II
- 21 Females undergoing Phase I → begin breeding & calving August 2019
- Goal: Transfer bison to Fort Peck after completing Phase II

Background

- <u>Selection:</u> 71 Males/25 Females (about 2 years old at the time) selected April 9, 2018.
- Brucellosis Tests: Tested 9 times → Next test April 26, 2019
 - Males: 11 of 71 (15%) tested positive for brucellosis
 - Females: 2 of 25 (8%) tested positive for brucellosis
 - 3 animals removed b/c inconclusive tests & 1 died in captivity

This slide intentionally left blank

GOALS (2018-19 Operations Plan)

1. Allow/Facilitate Bison to use available habitats

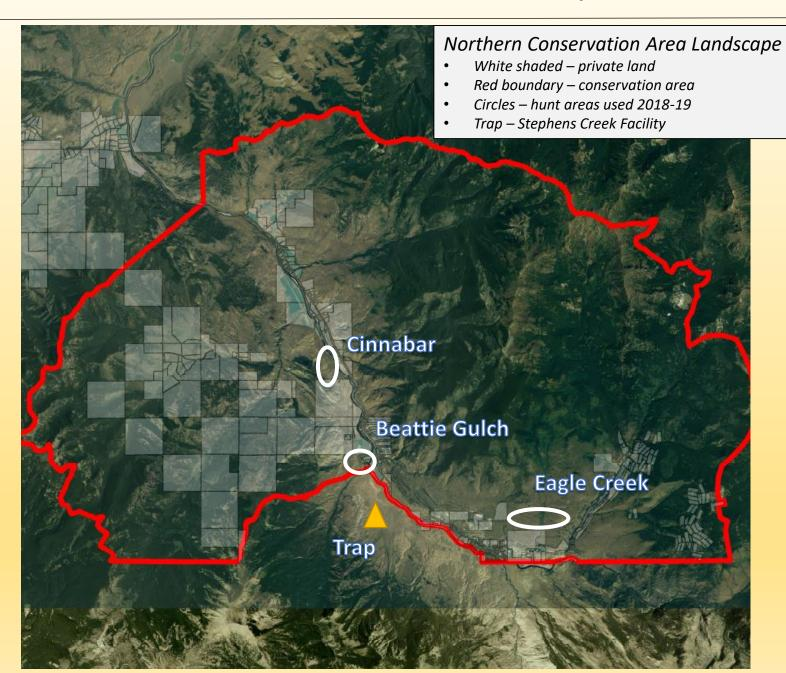
- "Habitat learning"
- "Greater hunting distribution and harvest"
- "Greater distribution of bison that are not harvested or hazed back into Park"

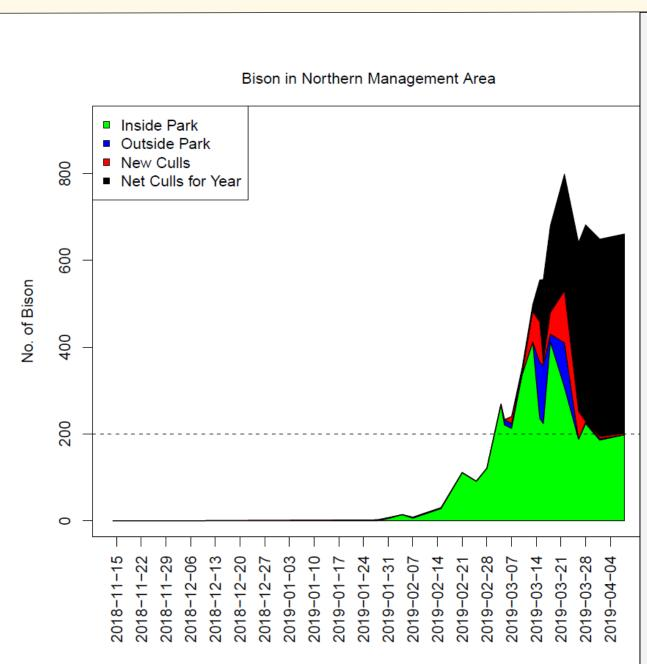
2. Allow for Hunting Opportunities

- "Minimize capture when there are fewer than 200 bison north of Mammoth"
- "Reduce capture when hunter harvests are on track to approximate, or nearly achieve annual removal objectives"
- "Reduce capture when large numbers of hunters are present, if allowed by totality of harvest success, time of season, and anticipated bison migration"
- "Not capture a group... imminently exiting the Park until the group returns..
 Unless necessary to meet removal objectives or reduce potential conflicts..."

3. Stabilize Bison Population

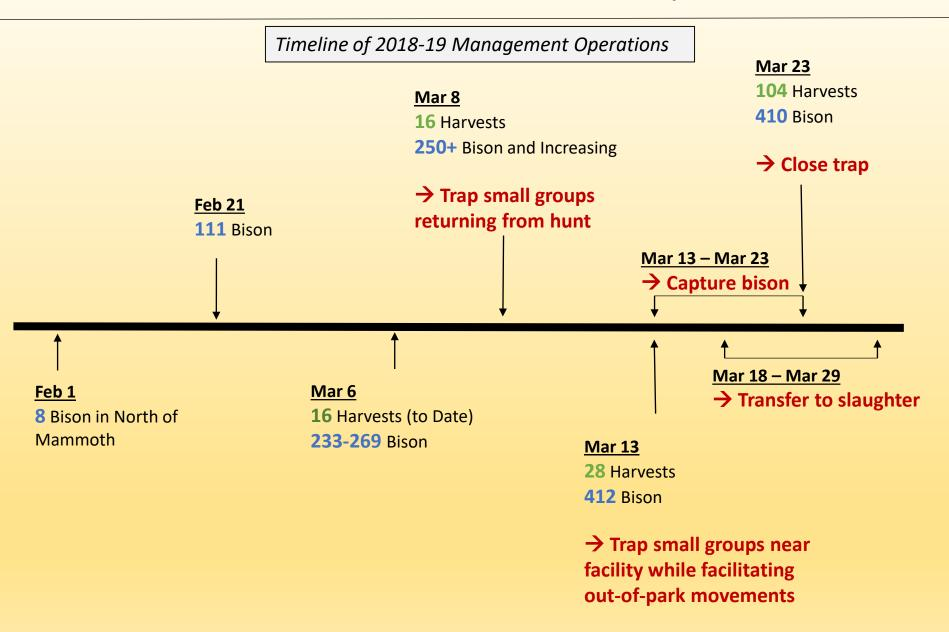
Remove 600-900 bison focusing on the northern herd

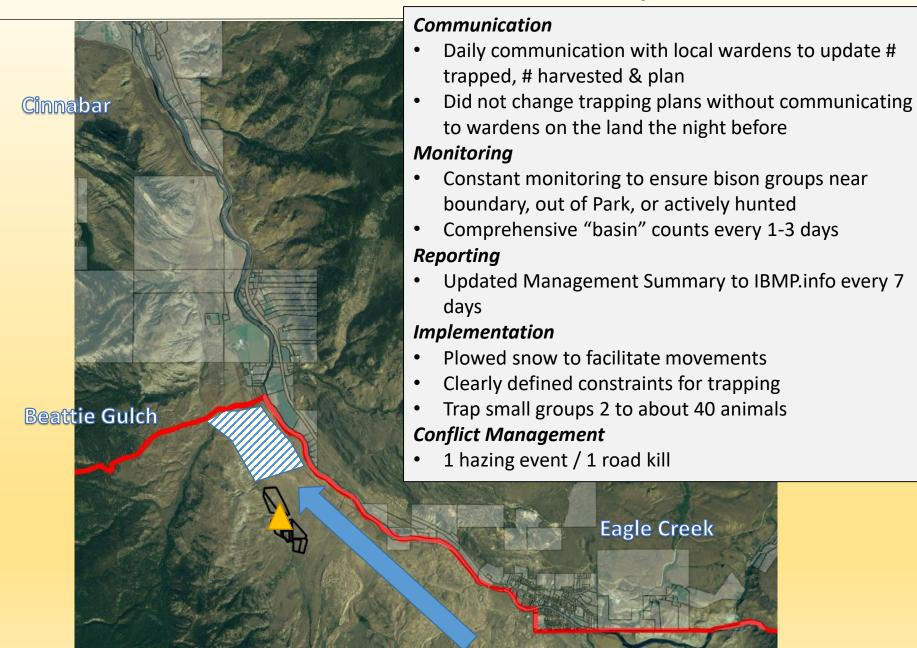




SUMMARY

- 400-500+ in Management
 Area (north of Mammoth) for about 3-4 weeks 3/7-3/22
- Annual migration peaked near 800 animals, which is near the long-term prediction given the population size
- Migration occurred later than most years, but lasted about the same amount of time (3-4 weeks)
- Limited conflict outside park
- Facilitated hunting opportunities during migration
- Removed around 462 which predicts a stable to slightly increasing bison population



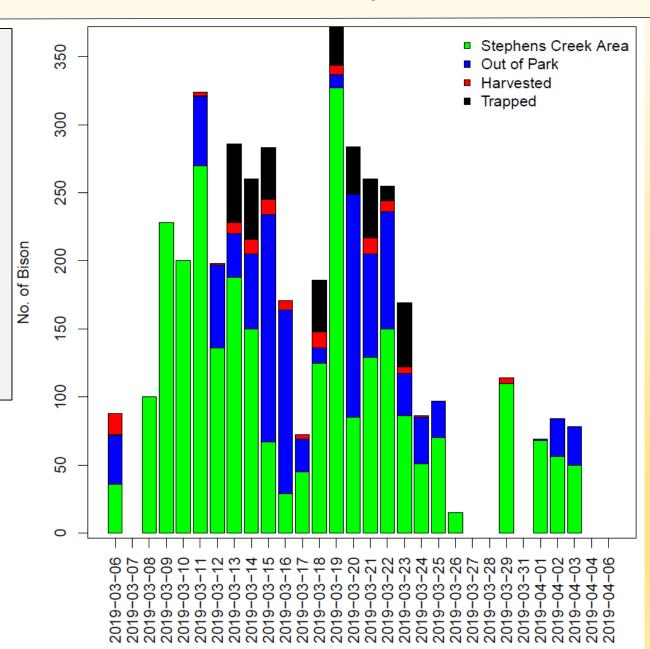


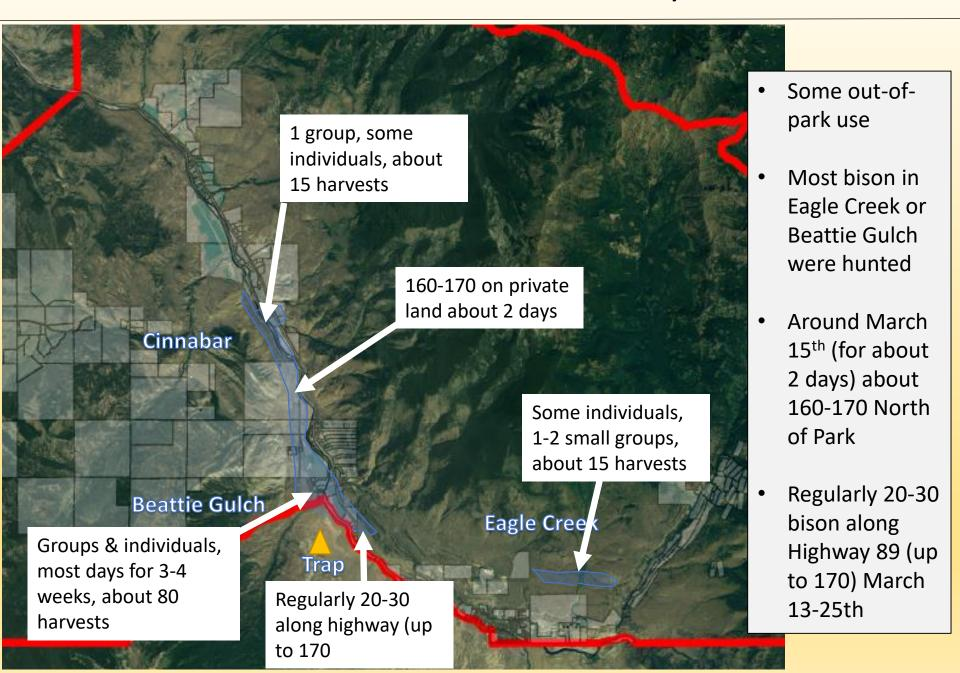
Hunting

- 28 prior to March 13
- 84 March 13 March 23 (during trapping)
- 11 after March 24

Trapping

- Occurred March 13 March 23
- No Trapping on weekend
 March 16-17
- Harvests occurred every day of trapping when hunters were present





This slide intentionally left blank

Date	Removal Method	NORTH						WEST					
		Male		Female		Unk		Male		Female		Unk	
		A	Y	A	Y	Unk	C	A	Y	A	Y	Unk	С
Year to Date	HARVEST	58	4	19	0	14	17	1	0	0	0	1	0
	CULL	27	47	135	41	0	98	0	0	0	0	0	0
	TOTAL	85	51	154	41	14	115	1	0	0	0	1	0
							460						2

Goal

- Facilitate Out-of-Park Movements
- **Support Hunting**
- Reduce and Respond to Conflicts
- Stabilize or Slightly Decrease Population
- Minimize Removal of Central Herd

Trap

- 348 captured
- 1 mortality
- 347 transferred to tribes

Hunt

- About 115 North
- About 2 West

Quarantine

0 entered quarantine

Herd Removals

- Radio collars in Area:
 - 1-7 Northern Feb 21 Apr 8,
 - 1st Central discovered Apr 8
- Radio collars removed: 4 Northern, 0 Central

Sex Ratio & Age Structure Slight female bias (60%)

- Juvenile bias (47%)

Brucellosis Prevalence

- Adult Females 60%
- **Adult Males 80%**
- Juveniles 20%